


Cataract Canyon Classic

CATARACT CANYON 4 DAY EXPEDITION







Cataract Canyon Classic

4 DAY EXPEDITION

Just south of Moab, Utah where the Colorado River and Green River meet in a majestic setting called "The Confluence," Cataract Canyon begins. Bolstered by the Green River, the Colorado River doubles its force, and carves a deep 100-mile-long chasm through the heart of Canyonlands National Park. Here you'll experience the total thrill of class III-V Colorado River whitewater. Discover absolute relaxation on calm stretches of river that wind through soul-stirring canyons and dazzling geologic formations. Go back in time as you explore ancient Native American ruins and fascinating pictographs. Western's Cataract Canyon 4-Day trip offers the perfect balance of adventure, discovery and relaxation in an unbeatable setting.

Itinerary & Travel Information

DAY PRIOR » You may purchase last-minute retail items at Western River's Moab Adventure Center located at 225 South Main Street (sunscreen, clothing items, hats, etc.)

DAYS ONE AND TWO » This trip meets at the SpringHill Suites by Marriott in Moab. Please refer to your trip confirmation for your specific departure time. You should be checked out of your hotel, packed and dressed to go on the river, eat breakfast, and meet in the lobby of the Marriott SpringHill Suites Moab. You'll take a short bus ride to the launch site for Cataract Canyon. After meeting your guides, you'll set off on the Colorado River. Leave all the busy-ness of life behind as you glide along smooth-flowing currents winding through Canyonlands National Park where sculpted sandstone, isolated buttes, and red rock castles offer unparalleled vistas for picture taking. Hike to ancient Native American ruins, pictographs and a magnificent overlook high above the mighty Colorado River.

DAY THREE » As the canyon deepens to 2,000 feet, the mood of the river changes drastically. Here you'll experience over 30 thrilling whitewater rapids! In one of the Colorado River's most notorious whitewater stretches called the "Big Drops," your raft plunges 30 feet in a matter of minutes through rapids that can match those of the Grand Canyon in power and difficulty. Loosen your grip after Imperial Rapid and reminisce over your unbelievable journey. Relish one more night camping on the river's edge. Watch the final rays of sun paint the canyon walls as your guides prepare delicious appetizers, barbeque dinner, and Dutch-oven dessert. Fall asleep under one of the world's most astounding views of the night sky.

DAY FOUR » After a delicious breakfast, you'll savor a soothing morning winding through towering, sun-drenched canyons as you make your way downriver towards Lake Powell. Enjoy a final lunch along the river before bidding farewell to the legendary Colorado River and your many new friends. Climb aboard a Cessna 5-7 seat aircraft and experience a spectacular 1-hour scenic return flight over Canyonlands National Park and back to Moab, Utah (arriving by approximately 3:00 PM).

Note: This itinerary is provided as a sample. Daily activities and sights will vary based on weather conditions and guide preferences.



QUICK FACTS

Cataract Canyon & Canyonlands:

4 days, 3 nights, 100 miles Minimum age: 12 (May-June) Minimum age: 10 (July-September)

Begins and Ends:

Moab, Utah

Travel Time from Nearest Major City:

Salt Lake City, UT (4 hr drive)
Salt Lake City, UT DIRECT FLIGHT (1 hr flight)
Denver, CO (6 hr drive)
Denver, CO DIRECT FLIGHT (1 hr flight)

Current Rates, visit: www.westernriver.com

RATE INCLUDES



RAFTING » Class III-V whitewater combined with calm stretches



HIKING » Short walks to longer hikes over moderate terrain (all optional)



CAMPING » Cots, tents, sleeping bags, chairs & water-resistant bag



MEALS » All meals are prepared for you between departure & return



TRANSFERS » Bus transfer to river from Moab. Utah



SCENIC FLIGHT » Return flight over Canyonlands NP and airport transfer to Moab





WHERE & WHEN TO MEET

MEET AT SPRINGHILL SUITES BY MARRIOTT - MOAB, UTAH »

Early [check exact departure time on your trip confirmation] on the morning of your river trip, you'll meet in the lobby of SpringHill Suites by Marriott, Moab.

Location: 1863 N. Hwy 191, Moab, UT

Departure Time: [CONSULT YOUR TRIP CONFIRMATION]

A thirty minute (and scenic) drive will take you to the Potash Boat Ramp on the

Colorado River where your trip will begin. **Return Time:** approximately 3:00 PM

NOTE: For those choosing to stay somewhere other than SpringHill Suites, it is your responsibility to arrive at the designated time and place mentioned above.

Staying at SpringHill Suites

BLOCK RESERVATIONS AT SPRINGHILL SUITES WITH WESTERN RIVER »

Because this trip departs from the lobby of the SpringHill Suites, it is convenient to book your lodging there at the Western River block rate.

BOOK HOTEL

Make hotel block reservations through the link provided on the Travel Planning page (link provided in your trip confirmation email) www.westernriver.com/cataract-canyon-rafting/travel-planning

There are additional lodging choices available in Moab. If you choose to stay elsewhere prior to your trip, you MUST make your own arrangements to arrive at SpringHill Suites at the appointed time on your trip confirmation.

NOTES FROM SPRINGHILL SUITES »

- COMPLIMENTARY PARKING for all guests of Western River even for guests not staying at SpringHill Suites.
- BAG STORAGE Additional bags may be stored at the hotel for a fee. Non-SpringHill guest bag storage is also available for a fee.
- HOT BREAKFAST BUFFET is complimentary only for overnight guests of SpringHill Suites. Other guests may purchase breakfast at the front desk
- RENTAL CAR CONVENIENCE When you rent a car with Canyonlands Jeep & Car Rental (Moab Airport), you may leave your rental at the SpringHill parking lot for pickup while you are on the river. Leave keys with front desk, or Western employee at check-in. For discounted rental rate, visit: www. moabcarrentals.com/westernriver



Located 5 miles from Arches National Park and 2.5 miles from downtown Moab, Springhill Suites by Marriott is the meeting location for your expedition. Having your own transportation to grab dinner in town, or last minute items is recommended.

Moab Car Rental



Free hotel shuttles are still not available in Moab. Taxis, ubers and shuttle services may be pricey or not fully reliable.

Canyonlands Jeep and Car Rental truly is the easiest and cheapest way to get to town - even if you're leaving first thing in the morning for a rafting trip. Canyonlands will pick your rental up from the Marriott! You just park it at the Marriott, go rafting, and voila!

NOTE: The Marriott is 2.5 miles north of town. You will still want a car to grab dinner or last minute items before your river trip in the morning.

Find special rates for Western River guests:

www.moabcarrentals.com/ westernriver



While in Moab...

HOW MANY NIGHTS SHOULD YOU PLAN TO RESERVE? »

- Minimum 1 Night Before Plan to arrive at least the day before your rafting trip because departure times are early the next morning.
- Minimum 1 Night After Plan to stay at least one night AFTER your river trip. Here's why: a shower. Rafting expeditions change your perspective, which is both exhausting AND refreshing, but so is the fresh shower and night's rest you'll get upon your return to Moab!

ADDING A FEW MORE DAYS IN MOAB »

You may be surprised at how much more you can pack into your Moab vacation by adding just one or two days before or after your river trip.

Top Recommendations to Add to Your Stay

Western River created the Moab Adventure Center in the heart of Moab to make ONE STOP for all the day adventures so abundant in Moab, Utah. It's too fun and too convenient to not get excited just suggesting them!

ARCHES NATIONAL PARK TOUR »

Arches National Park is just three minutes from the Marriott Hotel. You can drive yourself, or take a guided bus tour that will maximize your time (AM and PM departures). In most cases, you can be picked up right from your hotel.

HUMMER SAFARI»

You may be able to book the "Sunset Safari" the evening before your rafting trip, depending on your arrival time in Moab.

CANYONEERING »

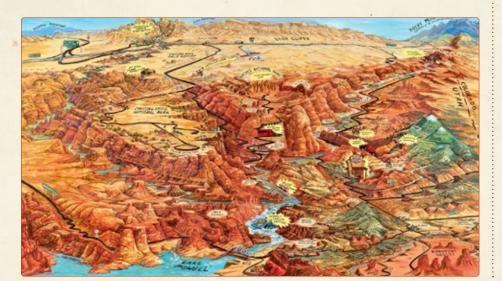
Morning or afternoon departures take you deep into the landscape, literally. It's a half-day commitment, but worth the bragging rights, for sure. Imagine rappelling into a hidden grotto and then off a giant rock arch. The hike out is a delight.

ZIP LINE ADVENTURE »

Close to town, but a world away with each zip across the chasms and dunes.

HOT AIR BALLOONING »

The early morning start of these 3 hour tours may allow time for other adventures in the day.





Western's Moab Adventure Center, 225 South Main.

BOOK A TOUR

Add to your Moab itinerary with a phone call: 866-904-1163, or book

www.moabadventurecenter.com

Glad We Added it!

My family (2 adults and 2 children) took a Hummer safari into Hells Revenge. Our guide, George, gave us a great ride. He engaged our children with humor and facts about the landscape and made us feel safe throughout the excursion. He also gave us some thrills along the way. I definitely recommend this trip, our excellent guide, and Moab Adventure Center."

JERRY H. - Alabama







Packing List



DUFFLE BAG

All of your personal items should be packed into a soft-sided duffle bag approximately 12" x 13" x 24" in size. Due to aircraft weight allowances and raft space, please limit your gear to 20 pounds. This 20-pound maximum weight limit does not include beverages.



DAY BAG

Upon arrival to the river's edge, you will be provided a water-resistant day bag (approximately 7" x 13"). In this day bag, you will want to put those items you wish to access during the day (raingear, camera, gloves, sarong, medications, sun block, lip balm, river guidebook, etc). We recommend packing these items in a simple plastic grocery sack inside your duffle for easy transfer to your day bag at the launch site.



GEAR BAG

Also upon arrival to the launch site of your trip, you will receive a water-resistant gear bag. This bag will contain your sleeping bag, sheet and ground tarp. You will put your duffle bag inside this bag, roll the top down and clip it securely to avoid getting your personal gear wet. Your personal gear bag will be available in camp each night of your trip.

CLOTHING ITEMS

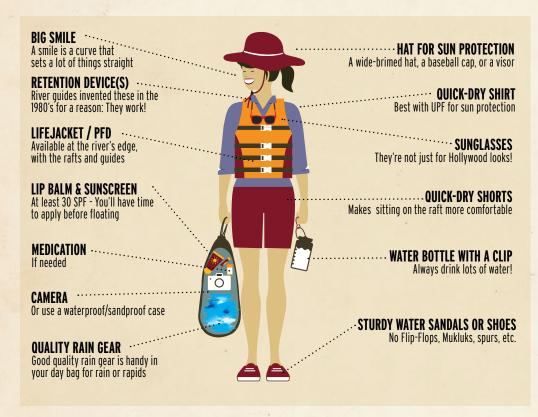
- □ Two-piece rain suit or "paddle gear" (Not just for rainstorms - offers protection against the cold water and wind-chill when running rapids - especially early in the morning.)
- 2 swimsuits (2-piece swimsuit or quick-dry shorts and sports bra recommended for women)
- 2 quick-drying shirts, (long sleeved sunhoodies are breezy and effective sun protection)
- 1-2 pair comfortable shorts and underwear for camp
- ☐ 1 pair socks for use in case of sunburn or foot injury
- ☐ 1 pair quick-drying pants (optional for sun protection)
- Lightweight fleece top
- Sturdy water sandals or water shoes. Based on the type and condition of your footwear, you may want to consider a backup pair of sandals or shoes in case of any damage.
- Comfortable footwear for camp (some guests prefer to change out of wet sandals or shoes into flip flops or other light weight shoes)
- ☐ Hat for sun protection with string or hat clip
- >> Water clarity can vary from clear to very silty. Clothing may become discolored. Please pack accordingly.

| | RSONAL ITEMS |
|----|--|
| | Personal hygiene products |
| | Plenty of sunscreen & lip balm |
| | LavaLava/Sarong coverup (long cloth useful for sun cover, light towel, changing clothes under cover) |
| | After-sun moisturizing lotion |
| | Biodegradable soap and shampoo in small bottles |
| | Sport water bottle with clip or carabiner |
| | Small towel and wash cloth |
| | Toothbrush and toothpaste |
| | Small pack of tissues and/or moist towelettes |
| | Small headlamp or flashlight with extra batteries |
| | Insect repellant (small container) |
| | Sunglasses with safety strap |
| | Camera - waterproof digital camera with extra batteries and memory. Phones as camera in waterproof cases/sleeves. Charging brick for phones recommended. (Cell service unavailable). |
| | Small travel pillow |
| | Medication if needed (cool storage is available) |
| | Major credit card and photo ID in case of evacuation |
| | Cash for gratuities (Your guides will make every effort to see that your trip is enjoyable and successful. Gratuities for guides are appropriate, greatly appreciated and at your discretion, as a gesture of thanks for their professionalism and service. A suggested guideline is 10-15% of the trip cost. The common practice is to give the gratuity to the trip leader on the last night. It will later be divided equally with the rest of the crew). |
| cc | OLD WEATHER ITEMS (see weather section) |
| | Neoprene socks for river - Wool socks for camp |
| | Stocking cap, fleece or wool gloves |
| | Thick fleece jacket and/or lightweight down coat |
| | Lightweight long underwear for sleeping |
| | Paddler's "Splash Jacket" and/or splash pants |
| OF | PTIONAL PERSONAL ITEMS 2 large (3"-4") carabiners for clipping day- use bag and water bottle to ropes |
| | A few clothespins and small piece of rope for drying clothes |
| | Comfortable lounge-wear for camp and sleeping |
| | Mile-by-Mile River Guide Book (see redrockoutfitters.com |

☐ Gloves for gripping ropes during rapids

FINAL CHECKLIST: The morning of your trip:

- ☐ Check out of your accommodations & eat a good breakfast.
- Meet in the lobby of Marriott SpringHill Suites at the designated departure time for this trip. [CONSULT YOUR TRIP CONFIRMATION]
- ☐ Complimentary parking is available at the Marriott during your river trip.
- ☐ Come dressed and ready to raft (see diagram below):



Things to bring:

- □ Duffle bag (approx. 12"x13"x24"), packed with clothing, toiletries, personal items outlined on the Cataract Canyon packing list
- ☐ Extra drinks, if desired. No glass containers. Water and lemonade are provided.
 - Utah State Liguor Store (beer, wine) 55 West 200 South (closed Sundays)
 - · City Market (beer, soda, etc) -- 425 South Main Street


Together, packed duffle bag + optional drinks should be 25 lbs or less per person

For a local selection of beer and liquor you can visit the Moab Brewery. - 686 South Main Street, Moab, UT 84532

- ☐ Extra snacks, if desired. (Snacks will be provided during the trip).
- ☐ Photo ID, a major credit card, and cash for gratuities.
- ☐ Camera(s) Phones as cameras in waterproof cases/sleeves (Cell service unavailable)

Things to leave: (NOT TO BRING ON THE RIVER)

- ☐ Car keys can be left at your hotel front desk, or with stored luggage while away
- ☐ Unnecessary electronic devices (game devices for kids, etc.)
- Jewelry



Gear provided:

- ☐ Large water-resistant gear bag containing a sleeping bag, sheet, and ground tarp. Once you arrive at the river that day, you should pack your personal duffle inside this large rubber bag where you can access it again that night at camp. (Inaccessible during the day).
- Small day bag to hold personal items you need throughout the day (sunscreen, lip balm, rain suit, camera, snacks).
- ☐ Lifejacket / PFD will be handed out and proper fitting will be demonstrated by your guides when you meet them at the rafts.
- ☐ Rafts: Oar boats, paddle rafts or J-Rig. Depends on water levels.

It's an Expedition!

- ☐ River water levels vary throughout the rafting season. This can mean that the type of raft chosen during your river trip may vary between a large J-Rig Raft, or Oar and Paddle Rafts.
- ☐ Weather is always present on a river trip.... Temperatures can fluctuate daily, and may even disobey predicted weather forecasts!
- Trip includes calm water sections both before and after the whitewater rapid section of Cataract Canyon.



Weather

We always hope for good weather but you should be prepared for the possibility of cooler weather and storms. This is applicable to all trips throughout the season. The following chart shows averages for the months of March through October. Temperatures and precipitation will vary. A rain storm or a cool front can happen anytime. You can find current weather forecasts at: www.westernriver.com/cataract-canyon-rafting/travel-planning

| TEMPERATURES AND PRECIPITATION - MOAB, UTAH: | | | | | | | | | | |
|--|-----|-----|-----|-----|-----|-----|-----|-----|--|--|
| | MAR | APR | MAY | JUN | JUL | AUG | SEP | ост | | |
| Mean Max. Temperature | 64 | 76 | 84 | 98 | 100 | 99 | 86 | 77 | | |
| Mean Min. Temperature | 33 | 39 | 49 | 58 | 62 | 61 | 50 | 40 | | |
| Precipitation (inches) | 0.9 | 1.2 | 1.1 | 0.1 | 1.2 | 0.8 | 0.8 | 1.6 | | |

Be Prepared for Any Weather:

Weather is always present on a river trip... Temperatures can fluctuate daily, and may even disobey predicted weather forecasts! It is wise to come prepared for anything, but we realize there are weight and size limitations for packing. While we cannot predict it all, hopefully we've given you the proper insights and information to prepare you for the adventure of a lifetime!

Rain Gear vs. Paddle Gear



Key Feature: Easy to wear, versatile, best in warmer weather and rain.

PROS:

- Keeps you relatively dry without the "sweat chamber effect"
- Blocks wind-chill after rapids
- · Versatile purpose/easy to wear
- Best for rain, shields whitewater

CONS:

- Not waterproof during large rapids
- Getting cold can be a threat to fun



Key Feature: Neoprene rubber "gaskets" around wrists & neck.
Best in cold weather & whitewater.

PROS:

- Nothing better for staying dry
- · Ideal when weather remains cold
- · Blocks water from all directions
- · Best for whitewater

CONS:

- Hot & sweaty in warm weather
- · Pullover style can be difficult
- · Specialized purpose lacks versatility
- · No hood for rainstorms

Get Ready in One Order: Red Rock Outfitters

Through several decades of experience on the river, Western knows what clothing and gear will keep you smiling every second of your adventure. Specifically, we've bundled "The Works" for him, for her and one for gear in general. For your convenience, you can order all these items online with Western's retail division: www.RedRockOutfitters.com

1-888-924-2050

Moab Adventure Center

A large slection of clothing, footwear and gear is available at Western's Moab Adventure Center. Located conveniently at 225 South Main Street, Moab, Utah. Phone 866-904-1163.





Rafts in Cataract Canyon

During May and June when water levels are the highest in Cataract Canyon, Western generally uses its patented J-Rig raft for the most secure, comfortable, and thrilling ride on the river. As water levels change in June and through September, we switch from 37' J-Rig rafts to 18' oar rigs, and smaller paddle rafts. These smaller boats make these later trips more suitable for teens or active adults looking for a more "hands-on" experience. Whether you travel aboard the larger rafts earlier in the season or the smaller rafts later in the season, the legendary whitewater in Cataract Canyon provides plenty of fun and excitement. Note: The date in June or July at which we switch to smaller boats is determined by water levels which are difficult to predict before spring. In some years, the J-Rig Raft may not be used at all.

Western's J-Rig Raft

Named after Western's founder, Jack Curry, the "J-Rig" is a patented craft offering the most flexible and comfortable ride on the river. If you're a thrill seeker, you can sit up front where the waves hit hardest, or ride aft for more protection. There are plenty of calm sections along the river where you can move freely around the boat and trade seating positions throughout the trip.





Western's Oar Rig

As the water levels change during the season, Western's guides adeptly maneuver four to six passenger oar rigs. These specially designed 18-foot boats offer a comfortable ride and are "self-bailing" which means that any water that comes into the raft immediately flows back out. These boats carry the camping and cooking comforts necessary for nights along the Green or Colorado Rivers.

Western's Paddle Raft

In conjunction with our Oar rigs, Western also offers paddleboats which provide "hands-on" excitement in conquering the waves with a spirited team of 6 to 8 rafters. Paddlers need not have any prior experience as Western's guides will provide ample instruction and ensure everyone's success.







Camping With Western River Expeditions

Whether you're a veteran camper or experiencing sleeping in the outdoors for the first time, Western makes camping simple. All you need to worry about is packing your personal items in a soft-sided duffle bag. We'll supply the rest:

- » Comfortable cots make sleeping and relaxing on the river easy.
- » Roomy tents are always available and easy to set up. You may be like many of our river guests who prefer to sleep under the vast canopy of stars. If you haven't ever experienced camping in the desert you'll be surprised at how dry and comfortable everything stays when sleeping under the stars.
- » Freshly laundered sleeping bags and sheets provide warmth on cool evenings.
- Water-resistant bags protect your personal belongings from exposure to sand and water.
- » A personal day-use bag keeps important items handy during the day.
- » Camp chairs offer comfortable seating while in camp.
- » A sturdy vinyl ground cloth keeps your gear and camping areas clean.

TOILET FACILITIES

Western uses a portable toilet and hand wash system that is set up each day in camp in a secluded location that assures privacy. The toilet is available from the time we pull into camp until we leave the following day. An orientation concerning everything from rapid safety to bathrooms will be given at the beginning of your trip.





"I still haven't come down from this trip! It was amazing, beautiful, adventurous, fun, exciting & spiritual all at the same time. Having never camped a day in my adult life, I did things I never thought possible. From setting up tents to sleeping under the stars to washing in the river – it was incredible. I am so thankful we had the chance to experience the river."

FLORENCE - New York

Items provided by Western River Expeditions

- » Transportation from Moab, Utah to the river
- » Professional, licensed guides
- » All meals between trip departure and return
- » All eating utensils and souvenir insulated bottle
- » Unlimited water and lemonade
- » Freshly laundered sleeping bag and sheet
- » Cot (28" x 74"), Ground cover & Tents for two

- Water-resistant dry bag for sleeping gear (and your personal duffle bag)
- » Custom rafts
- » US Coast Guard approved whitewater life jackets
- » Wilderness First-Aid kit
- » Sanitary Facilities
- » Scenic Return Flight over Canyonlands National Park



Physical Requirements for Rafting Trips

Our primary concern is participant safety. The nature of an outdoor adventure involves some physical exertion and also possible exposure to weather conditions that can fluctuate greatly due to heat, sun, wind, or rain. We do have experience accommodating persons with a wide range of physical challenges, disabilities, or medical and health conditions. However, we have found that for some people the fact of age, weight, lack of conditioning, heart or other disease, can endanger themselves, other guests or create additional hardship that diminishes the suitability or enjoyment of this type of vacation. Please consider these conditions in making your choice of river adventures. Please check with your physician prior to your trip if you have any medical or health condition or if you are taking any medications, and then notify us of how we can better help you with these conditions. In general, participants will need to meet the following physical requirements:

- » Fit into a Type 5 Life Jacket (maximum chest size is 52") required by the U.S. Coast Guard
- » Ability to securely grip ropes provided for handholds while running the rapids
- » Enough agility to climb on and off the rafts-this could be as much as a 2-3 foot reach and often on wet and slippery surfaces
- » Ability to navigate uneven terrain on hikes and in camp
- Carry your own dry bag which will include your 20-pound duffle bag along with the sleeping bag and ground cover provided

Our principle objective is for you and your fellow guests to have an enjoyable and fulfilling experience. If you are concerned about any of these requirements, please call our friendly staff to further discuss which trip is right for you.

Our Waiver & Acknowledgement of Risks Form will more fully describe some of the inherent risks involved in these activities. We look forward to having you join us on the adventure of a lifetime.

Payment & Cancellation Policies


PAYING YOUR BALANCE

A deposit due at the time of your reservation. Final payment is due 120 days prior to trip departure and may be paid by check (preferably) or by credit card. All payments are non-refundable. We reserve the right to cancel your reservation if full payment is not collected by the due date.

CANCELLATION & REFUNDS

The cancellation policy applies at the time of deposit. Details regarding cancellations and travel changes for each trip can be found at WesternRiver. com or on your reservation confirmation. If you must cancel any reservation, the cancellation policy applies in every instance and there will be no exceptions for any reason. Western will not issue any refund for arriving late or leaving a trip early. Western River Expeditions is not responsible for any expenses incurred in preparation for any cancelled trips or for costs incurred due to travel delays, flight cancellations, or illness. If you are concerned about the possibility of having to cancel, you may find information about cancellation coverage and policy details at:

westernriver.com/cancellation





"The most amazing adventure of a lifetime. Thank you all so much, I had so much fun going down the rapids my sides ached from laughing and I dream of the day I will be able to return. This trip was out of this world and beyond my dreams."

SANDRA - United Kingdom



General Information

BEVERAGES » Water and lemonade are available in unlimited quantities on the boats and in camp. Western does not provide beer, liquor, or soda pop. If you wish to bring your own alcoholic beverages and soda pop you may do so in moderate amounts. Please have all beverages purchased at least the night before departure. Please NO glass containers - plastic or aluminum work well. Together, packed duffle bag + optional drinks should be 25 lbs or less per person.

VALUABLES » You will want to have photo ID, a major credit card, and some cash for gratuities. All other valuables and jewelry should be left at home or in a safety deposit box at your hotel. In addition, as a safety precaution we suggest that you not wear rings on the river. Also, each year a few of our guests traveling on airlines arrive without luggage. With this in mind, we suggest you carry with you medications, prescription glasses, and anything you may not be able to replace the evening before your trip departs.


EXTRA LUGGAGE » Transfer all your personal clothing and gear which you will need on your rafting trip to a small, lightweight duffle bag. Identify duffle bag with label, and leave any extra suitcases or luggage in your vehicle or at the hotel. Marriott SpringHill Suites provides complimentary parking. Luggage storage is available upon request but may require a fee. Please DO NOT BRING SUITCASES on your river trip. As part of your camping equipment package, we provide a water-resistant bag in which you will place your duffle bag as well as the sleeping bag that we provide.

OTHER QUESTIONS » If you have additional questions, our friendly staff is available Monday - Friday from 8:00 AM to 5:00 PM Mountain Time. Also, visit us online at westernriver.com for more information. Be sure to see our "FAQS & POLICIES" section online under each trip.

HOW TO GET TO MOAB

If you're flying, the following options are generally the most common:

- » Fly (via Denver) to Moab, Utah (CNY) and get a shuttle into town or rent a car
- » Fly to Grand Junction, Colorado (GJT) and rent a car (113 miles, 2 hour drive)
- » Fly to Salt Lake City, Utah (SLC) and rent a car (234 miles, 4 hour drive)
- » Fly (via Salt Lake City) to Moab (CNY) and get a shuttle into town or rent a car



This was an incredible trip for our family. We have not stopped talking about how much fun we had and how great the people were that we met. As great as everything was, truly the guides were the key to making this trip so fantastic. They were all absolutely amazing; they were not only expert rafters, but great cooks, funny, outgoing, kind, etc., etc. We all miss them. We have so many wonderful memories. This trip was a true gift. We will treasure it for the rest of our lives. Thank you for a family vacation of a lifetime."

JEAN - Connecticut



A Typical Day on the River

After meeting your guides you will be given a trip orientation that will include how and where you can sit on the rafts, how to hold on, and safety precautions while on the river.

A typical day will include rafting for a few hours at a time, stopping for scenic side-canyon hikes, bathroom breaks, lunch and possible swimming opportunities. Visiting with new-found friends and learning river lore and geology from our well-trained guides add to the enjoyment of each day.

After a full day of learning and fun we arrive in camp. Guests will be allowed to find their favorite campsite and then return to the rafts for the famous "fire line" - the way we load and unload rafts. Your help in passing the gear off the boat is greatly appreciated; however, if you have physical restrictions or limitations that would prohibit you from participating you are not required to help.

The first evening in camp, the guides will give a demonstration on how to easily assemble the cots and tents and will be available to help you if you need additional assistance. Western River provides cots, tents, sleeping bags, sheets, camp chair and water-proof gear bags for all guests. You'll have no need to worry about bringing any of your own camping equipment.

While you relax at the river's edge, your guides will prepare dinner. Every night is different, but the menu may include items such as grilled chicken breast, steak with sautéed onions, pasta or fresh fish.

At night, whether you choose to sleep in your tent or under the vast canopy of stars, the fresh night air and the rhythm of the river will lull you to sleep.

Each morning, your guides will prepare a delicious breakfast. You'll have a chance to enjoy eating before returning to your campsite to take down your tent and cot and pack up your belongings into your dry bag. After bringing your bag down to the boats, guests participate in the fire line once again

Rafting Trips vs. Other Vacations

The setting and pace of a rafting adventure gives you something you don't find in other vacations. On a Western River Expedition, you will quickly discover why so many are calling this "the best vacation of their lives." It's the combination of drifting over tranquil pools of water under the shadows of towering rock formations, the exhilaration and thrill of rolling waves and crashing whitewater, the exploration of seldom-seen waterfalls and Native American history, the peaceful moments of reflection as you gaze up at the star-studded sky and the fresh feeling of renewal as the morning sun slowly filters through winding canyons. All this provides an indescribable sense of belonging. A sense of oneness with yourself and those around you. A sense of adventure, reflection and renewal. Come discover the difference.





"Our trip was amazing! I felt like a kid again. The guides were wonderful and really helped make the experience a great one. I would love to do this again!"

DONNA, New York City

"AMAZING!!! The trip itself was awesome beautiful scenery, exciting rapids, awesome night skies...but really, it was the people that made the trip what it was! Fellow rafters: an extraordinary group of folks from all over the US, we really melded into a river "family"! The crew Josh, Mark, Shad and John took such great care of all of us, were knowledgeable about the river, and were entertaining, fun, and funny!! This was definitely a trip to remember. I'm feeling a bit of post-river withdrawals, but thinking back on the great times we all shared, makes me smile all over again! If you're considering doing a raft trip with Western, don't hesitate!! You'll be so glad you did!

QUINN - Bend, Oregon

